

LUMED® EUROholter

accurate and precise Holter monitoring

Overview

LUMED® EUROholter is a new high-end Holter system, designed to provide the essential tools for quick and safe routine recordings and analysis. Many advanced features come along with **LUMED® EUROholter**, thought to improve the user experience.



Overview

The product line includes both devices and software:

- → EUROholter 3view: 3-channel recorder
- → EUROholter 12view: 12-channel recorder
- → EUROholter SW3/12 Professional: Holter software
- → EUROholter SW3/12 Clinical: Holter software



Concept

LUMED® EUROholter 3view and 12view digital recorders: a new concept to Holter monitoring.

- √ 3 or 12-channel, 5 or 10-lds patient cable
- ✓ graphic display
- ✓ SD card
- ✓ just on AAA battery



EUROholter 12view

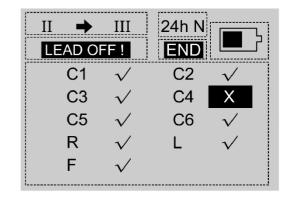
- ✓ 12-channel, 10-lds patient cable
- graphic display
- ✓ SD card
- just on AAA battery
- 24 or 48 hours recording
- ✓ USB & SDcard mode

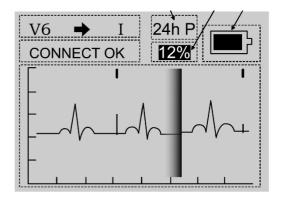




EUROholter 12view

- ✓ Individual lead check
- √ battery status
- ✓ SD card status
- recording duration
- pacemaker detection
 yes/no







EUROholter 3view

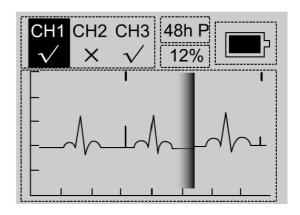
- ✓ 3-channel, 5-lds patient cable
- ✓ graphic display
- ✓ SD card
- ✓ just on AAA battery
- 24, 48 hours or up to7 days recording
- ✓ USB & SDcard mode





EUROholter 3view

- ✓ Individual lead check
- √ battery status
- ✓ SD card status
- ✓ recording duration
- pacemaker detection
 yes/no





- → Automatic analysis and interactive validation
- → All the popular features:
 - → template analysis
 - → event analysis
 - → full disclosure ECG
 - → ST-T analysis



Further analysis tools:

- extended use of both mouse or keyboard
- patient marked events
- pacemaker detection and analysis
- → Atrial Fibrillation/Flutter detection and analysis



continued:

- → Heart-Rate Variability analysis, in both Time- and Frequency-Domain
- → hourly table, customizable
- → summary view
- print preview and editing



EUROholter SW3/12 Clinical

Specialized tools are present in this version:

- → up to 7 days 3-ch recording
- → VLP/SAECG: Very Low Potentials, Signal-Averaged ECG
- → TWA: T-Wave Alternans
- → VCG: VectorCardiogram
- → SAP: Sleep Apnoea
- → DCA: Heart-Rate Acceleration and Deceleration Capacity

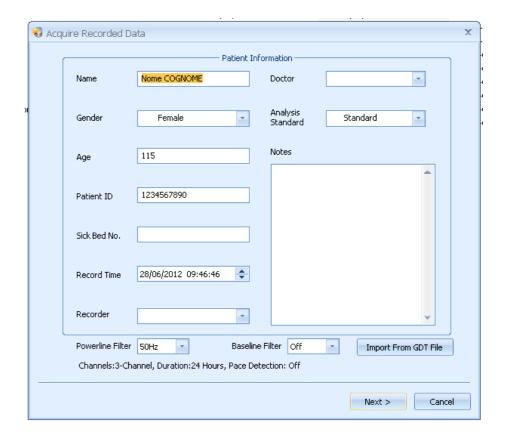


Validated against the golden-standard reference

MIT-BIH database!



Fast and easy recording management





Extended use of the on-line help or information.





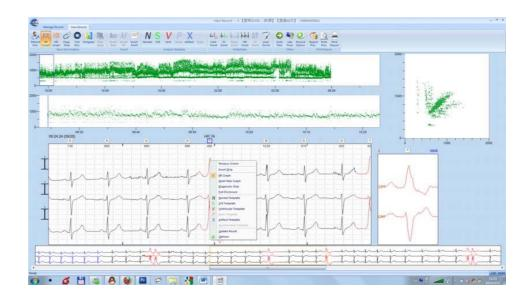
Histogram-based quick view.





Zoom-like RR and

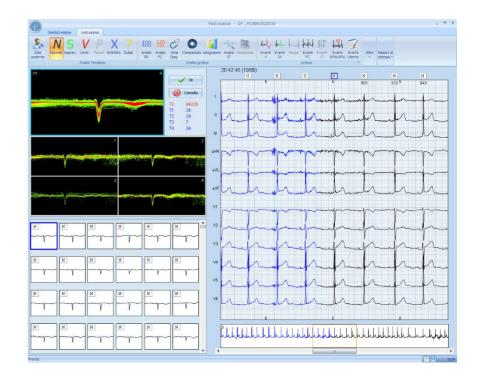
HR review.





Powerful Template analysis: user can split a morphology

in sub-templates.

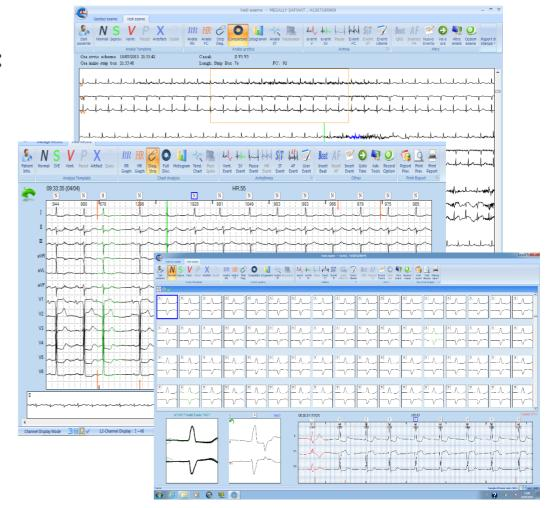




Unparalleled ECG view:

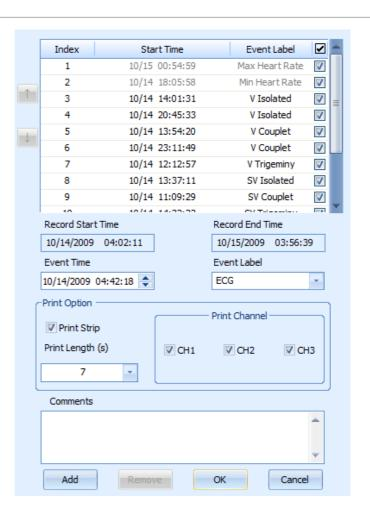
- Strip
- Full Disclosure
- Morphology

√ ...





Adding stripsor events
to the report has never
been so easy

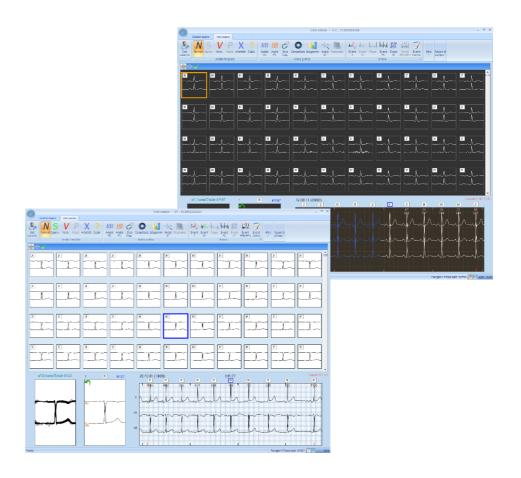




Custom GUI

(Graphic User

Interface).





EUROholter HookUP SW

It is a software tailor to manage the recorders:

- program a new recording
- download the recorded data to the PC
- → share the data with one or more workplaces

